



space solutions

EU Japan Cooperation towards Tokyo 2020 7 Mar 2017

Performance Analytics for Sports Teams



The Start of JOHAN Winner ESNC GSA's Special Prize 2013

Now:

- State-of-the-art system
- 7 employees
- 20 clients
- Investment to grow

European Global Navigation Satellite Systems Agency



What is JOHAN? Total Ecosystem

Wearable

Most accurate, yet affordable

63

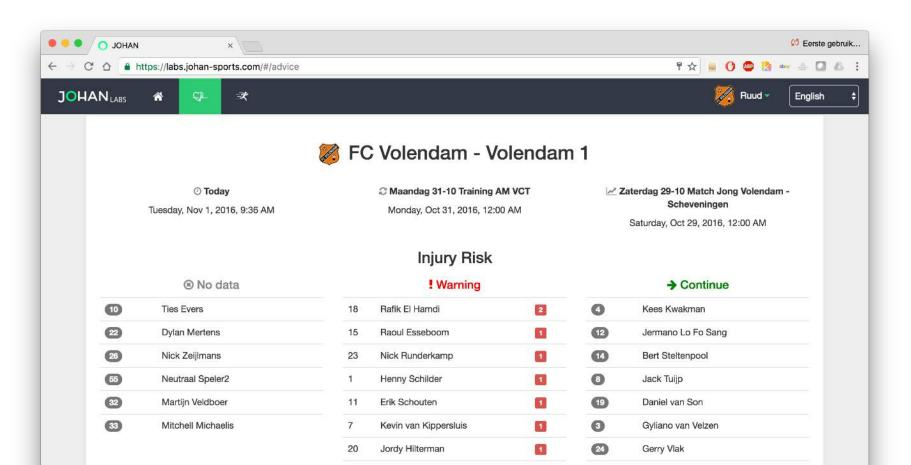
Courses.



space solutions

Intelligent Platform

Automated Sports Analytics





Problem **No Individual Attention**

Trainers lack information to monitor and steer players' performance

- Injury Stats (Eredivisie):
 Each player 6 matches not playing per season
 Costs €20M (>€1M per club in NL)



A selection of our clients

Different sports and levels

Eredivisie football Large staff €8M turnover

NEC



Benfica Youth

Primeira Liga Portugal Large staff (not specialised) €185M turnover Silver @ Olympics Large staff €7M turnover

Dutch Hockey Union





VV Noordwijk

Amateur football Small staff €0.5M turnover



Dutch national hockey team

Silver in Rio

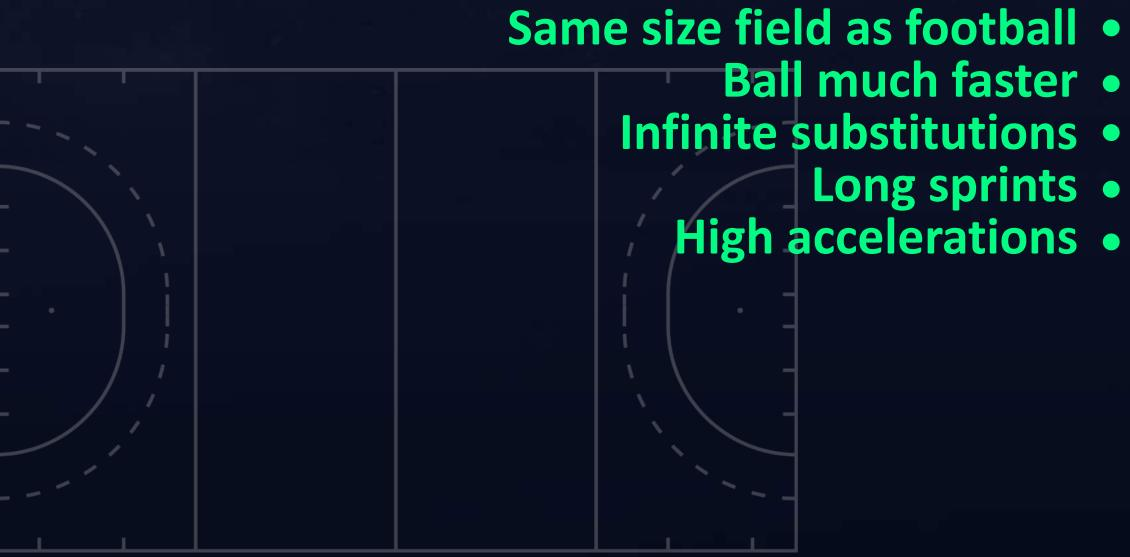
- Physical Demands of Field Hockey
- What do we measure?
- Three Use Cases
 - Substitution scheme (based on fatigue)

 - Injury riskTactical validation





More intensive than football! Physical Demands in Field Hockey





What do we measure?

Movement

- Distance
- Speed
- Accelerations
- Orientation

Heart rate

• Beats per minute

]-	
L	

Forms

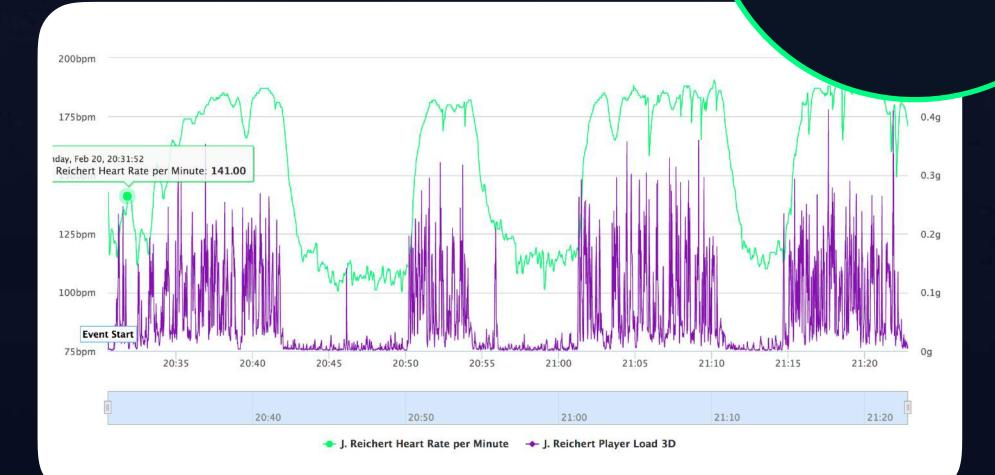
• Recovery forms



EXAMPLE 7 Substitution scheme

Fatigue detection

based on decay in parameters



Parameters

- Speed
- Accelerations
- Heart rate

Other inputs

- Player prio
- Coach tactics

Substitution Scheme

	VERDEDIGERS				
MIN.	Willemijn	Caia	Margot	Laura	
15	1	1	1		
14	1	1	1		
13	1	1	1		
12	1	1	17	1 (Margot	
11	1	1		1	
10	1	1		1	
9	1		1 (Ceia)	1	
8	1		1	1	
7	1		1	1	
6	0	1 (Willemijn)	1	1	
5		1	1	1	
4		1	1	1	
3	1 (Laura)	1	1		
2	1	1	1		
1	1	1	1		
			T Q2		
15	1	1		1 (Margot	
14	1	1		1	
13	1	1		1	
12	1		1 (Caia)	1	
11	1		1	1	
10	1		1	1	
9		1 (Willemijn)	1	1	
8		1	1	1	
7		1	1	1	
6	1 (Laura)	1	1		
5	1	1	1		
4	1	1	1		
3	1	1	2. <u>A</u>	1 (Margot	
2	1	1	-	1	
1	1	1		1	
			T Q3		
45		SIA	1 (Caia)		
15	1		10.000 (0.000)	1	
14 13	1		1	1	
13	1	1 (Willemijn)	1	1	
12			1	1	
11		1	1	1	
9		1	20 March 1997		
	1 (Laura)		1		
8	1	1	1		
7	1	1	1		
6	1			1 (Margot	
5	1	1		1	
4	1	1		1	
3	1		1 (Caia)	1	
2	1		1	1	
1	1		1	1	
			T Q4		
15	1	1 (Willemijn)	1	1	
14		1	1	1	
13		1	1	1	
12	1 (Laura) 1	1	1		
11					





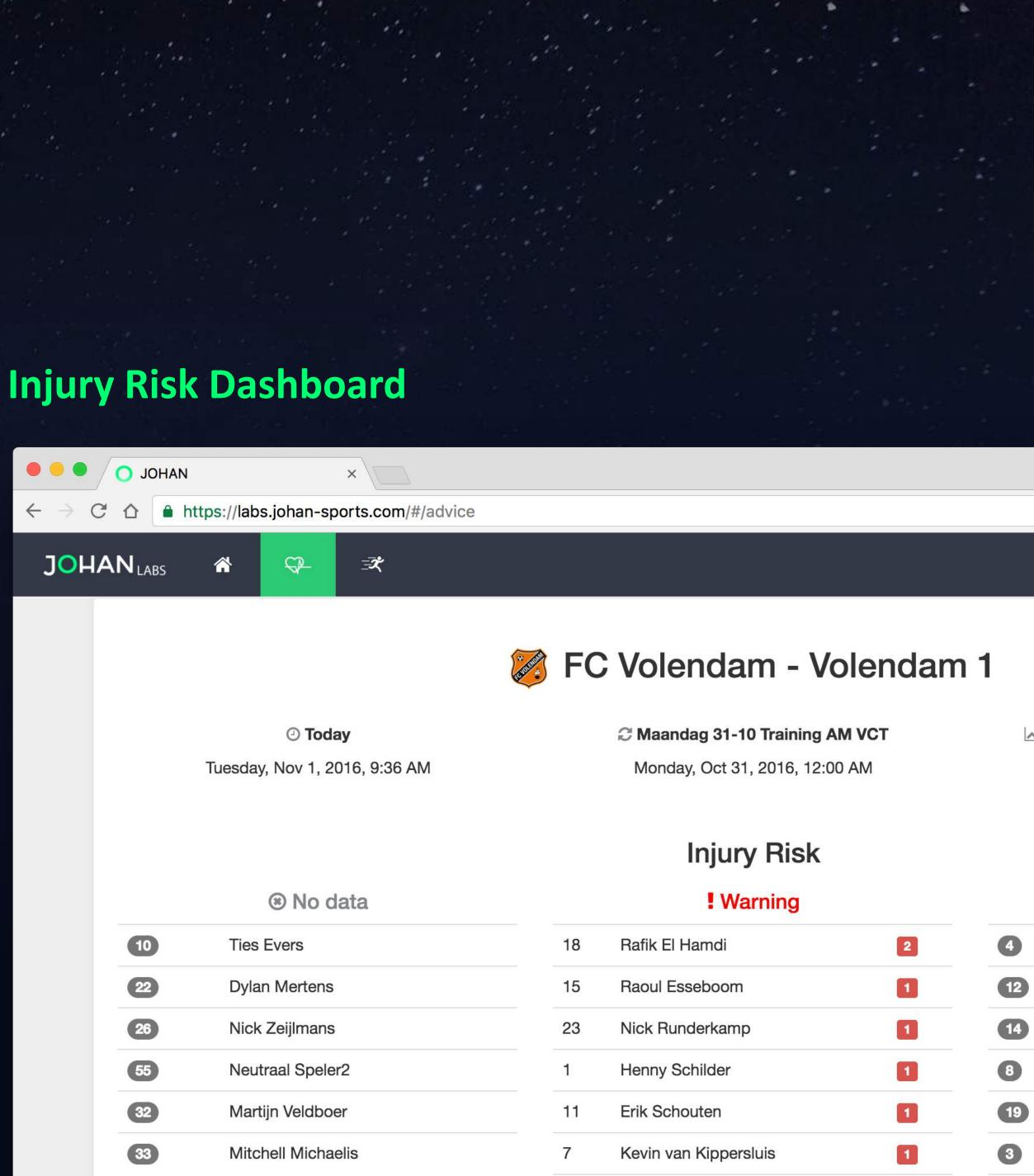
Injury risk

Detections

- Overload
- Recovery forms

Parameters

- Distance
- Speed
- Accelerations
- Recovery ightarrowforms




18	Rafik El Hamdi	
15	Raoul Esseboom	
23	Nick Runderkamp	
1	Henny Schilder	
11	Erik Schouten	
7	Kevin van Kippersluis	

*** * * Tactical validation**

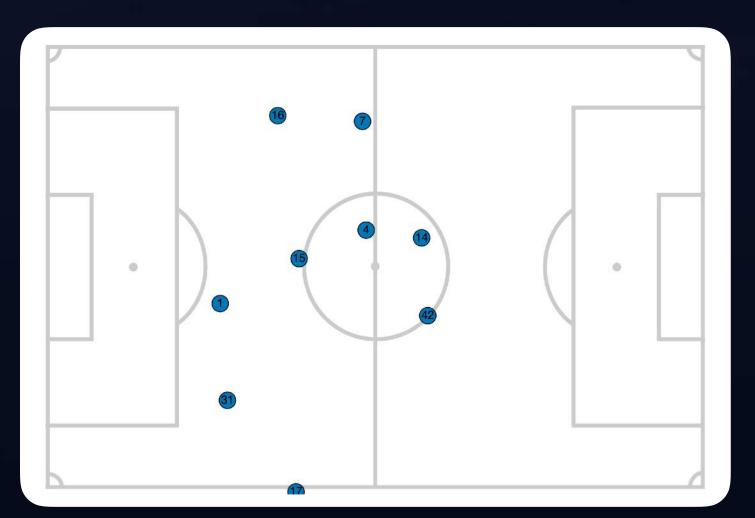
Parameters

- Position
- Speed
- Accelerations

Heatmap and sprint lines to validate location of activity



Position simulation to validate positions







Going for Gold in Tokyo 2020!

For more information contact: Jelle Reichert - Founder JOHAN jelle@johan-sports.com +31 (0) 6 46 231 091



space solutions

